

# FZB series

Maximum working pressure up to 32 Mpa (320 bar) - Flow rate up to 70 l/min



#### INSTALLATION, SERVICE AND MAINTENANCE MANUAL AND SAFETY INSTRUCTIONS



Please scan the QR codes to get updated electronic version of the related document.







## FZB GENERAL INFORMATION

#### Description

#### Technical data

#### Stainless steel high pressure filters

#### Manifold

Maximum working pressure up to 32 Mpa (320 bar) Flow rate up to 70 l/min

FZB is a range of stainless steel high pressure filter for protection of sensitive components in high pressure hydraulic systems placed in difficult environmental conditions.

They are directly connected to the side of the manifold, through the proper flanged interface.

#### **Available features:**

- Manifold connections up to Ø16 mm, for a maximum flow rate of 70 l/min
- Fine filtration rating, to get a good cleanliness level into the system
- Bypass valve, to relieve excessive pressure drop across the filter media
- Low collapse filter element with external support "R", for filter element protection against the back pressure caused by the check valve or the reverse flow in filters provided with the bypass valve
- High collapse filter element with external support "S", for filter element protection against the back pressure caused by the check valve or the reverse flow in filters not provided with the bypass valve
- High collapse filter element "U", for use with aggressive fluids
- Visual, electrical and electronic differential clogging indicators

#### **Common applications:**

- Off-shore equipment
- Water filtration systems
- Systems with strong or corrosive environmental conditions
- Systems with corrosive fluids

#### Filter housing materials

- Head: AISI 316L
- Housing: AISI 316L
- Bypass valve: AISI 316L

#### Seals

- Standard NBR series A (-25 °C to +110 °C)
- Optional FPM series V (-20 °C to +120 °C)
- Optional MFQ series F (-50 °C to +120 °C)

#### **Bypass valve**

Opening pressure 6 bar ±10%

#### **Temperature**

From -50 °C to +120 °C

#### Note

FZB filters are provided for vertical mounting

#### Δp element type

Fluid flow through the filter element from OUT to IN

Microfibre filter elements - series R: 20 bar.

Element series "R":

- End cap: Polyamide
- Core tube: Tinned steel
- External/Internal support: Wire mesh Epox painted
- Media/Support/Pre-filter: Microfibre/Syntetic

Microfibre filter elements - series S: 210 bar.

Element series "S":

- End cap: Tinned steel
- Core tube: Tinned steel
- External support: Wire mesh Epox painted
- Internal support: Wire mesh Stainless steel
- Media/Support/Pre-filter: Microfibre/Syntetic

Stainless Steel Microfibre filter elements series U: 210 bar.

Element series "U":

- End cap: Stainless steel
- Core tube: Stainless steel
- External support: Stainless steel
- Internal support: Stainless steel
- Media/Support/Pre-filter: Microfibre/Syntetic

### Weights [kg] and volumes [dm<sup>3</sup>]

Filter series	Weights [kg]					Volumes [dm³]				
	Length					Length				
FZB 039		-	4.6	5.2	5.7		-	0.19	0.26	0.34

#### Flow rates [I/min]

		Filter element design - R Series				Filter element design - S Series				Filter element design - U Series						
Filter series	Length	A03	A06	A10	A16	A25	A03	A06	A10	A16	A25	A03	A06	A10	A16	A25
	2	18	23	39	44	52	18	22	37	40	48	18	22	37	40	48
FZB 039	3	31	33	47	54	65	28	31	43	46	84	28	31	43	46	84
	4	38	41	56	63	71	34	36	48	62	68	34	36	48	62	68

Maximum flow rate for a complete stainless steel high pressure filter with a pressure drop  $\Delta p = 1.5$  bar.

The reference fluid has a kinematic viscosity of 30 mm<sup>2</sup>/s (cSt) and a density of 0.86 kg/dm<sup>3</sup>.

For different pressure drop or fluid viscosity we recommend to use our selection software available on www.mpfiltri.com.

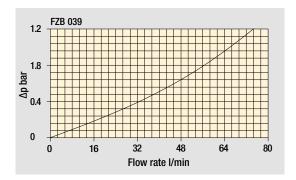
You can also calculate the right size using the formulas present on the FILTER SIZING paragraph at the beginning of the full catalogue or at the beginning of the filter family brochure. Please, contact our Sales Department for further additional information.

#### Hydraulic symbols

Filter series Style S	Style B	Style T	Style D
FZB 039 •	•	•	•
оит <del>T</del>	OUT T	оит <del>T</del>	OUT T
D.I.	D.I.		

Pressure drop

Filter housings Δp pressure drop



The curves are plotted using mineral oil with density of  $0.86 \text{ kg/dm}^3$  in compliance with ISO 3968.  $\Delta p$  varies proportionally with density.


Execution

Pxx Customized

MP Filtri standard



#### Designation & Ordering code



	CLOGGING INDICATORS						
DEX	Electrical differential pressure indicator	<b>DVX</b> Visual differential pressure indicator					
DLX	Electrical/visual differential pressure indicator	<b>DVY</b> Visual differential pressure indicator					
		PLUGS	See page 743				
X2	Stainless steel plug (not included)						

Element ∆p

20 bar

210 bar, stainless steel filter element

210 bar

R

S

Seals

NBR

FPM

MFQ



6 µm

Inorganic microfiber 10 µm

Inorganic microfiber 16 µm

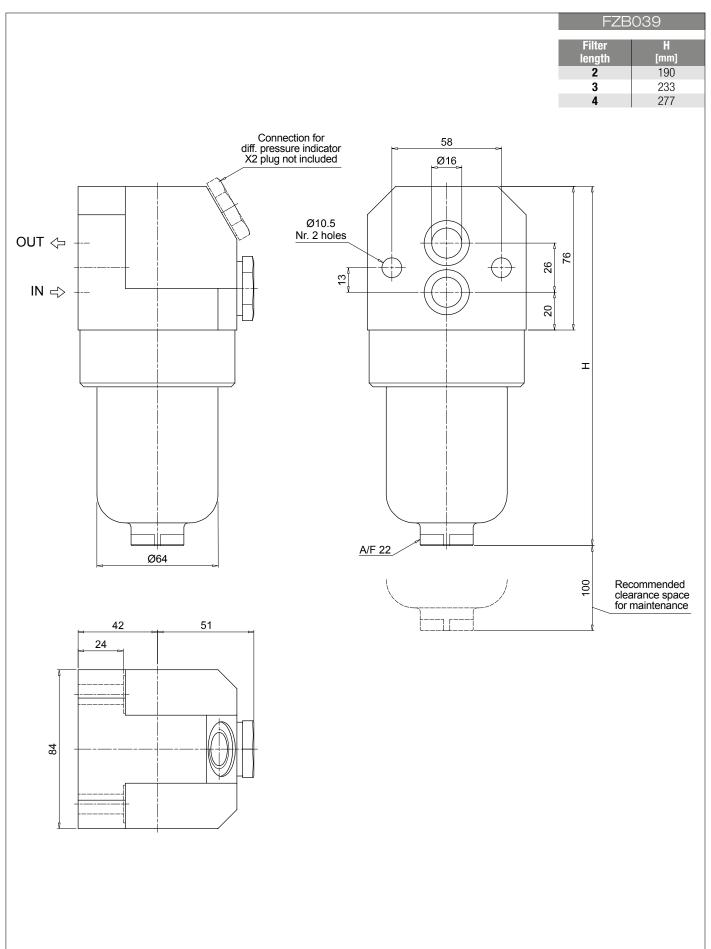
A25 Inorganic microfiber 25 μm

A10

A16

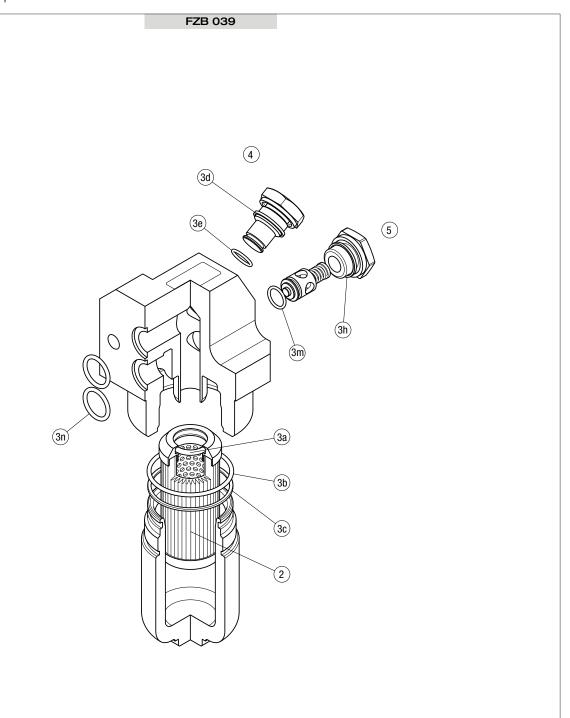


#### Dimensions



## FZB SPARE PARTS

Order number for spare parts




	Q.ty: 1 pc.	Q.ty: 1 pc.		Q.ty:	1 pc.	Q.ty: 1 pc.		
Item:	2	<b>3</b> (3a ÷ 3n)		4		5		
Filter series	Filter element	Seal Kit co NBR	de number FPM	Indicator cor NBR	nection plug FPM	Bypass asse NBR	mbly / plug FPM	
FZB 039	See order table	02050647	02050648	X2H	X2V	02001286	02001295	

## CLOGGING INDICATORS

### STAINLESS STEEL HIGH PRESSURE FILTERS

Designation & Ordering code



	PLUGS			
Series	Configuration example	X2	H	1
X2 Stainless Steel plug 420 bar				
X3 Stainless Steel plug 700 bar (only for FZH)	- -			
Seals				
H HNBR				
V FPM	_			
F MFO	_			